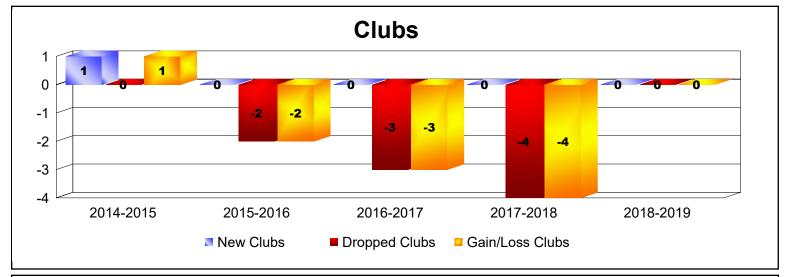
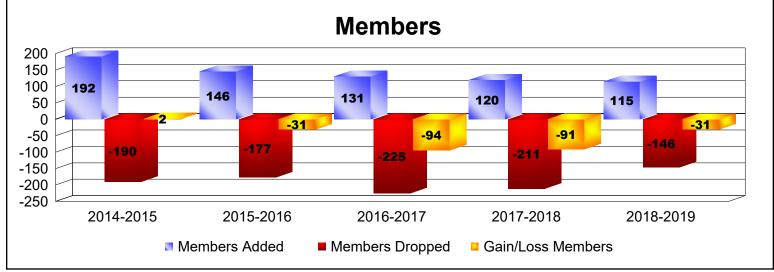
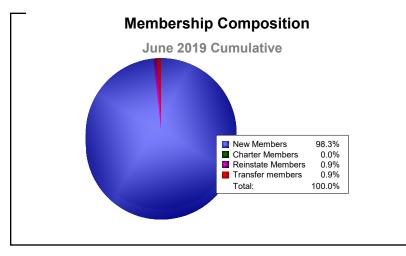
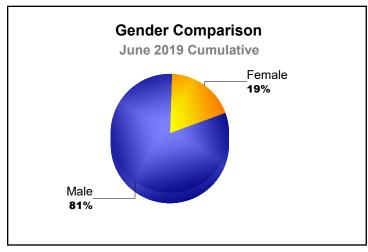
District 1 M As of June 2019 Cumulative

Year	New Clubs	Dropped Clubs	Gain/ Loss Clubs	New Members	Charter Members	Reinstate Members	Transfer Members	Total Member Added	Total Members Dropped	Gain/ Loss Members
2014-2015	1	0	1	120	31	37	4	192	-190	2
2015-2016	0	-2	-2	139	0	5	2	146	-177	-31
2016-2017	0	-3	-3	110	1	19	1	131	-225	-94
2017-2018	0	-4	-4	96	4	12	8	120	-211	-91
2018-2019	0	0	0	113	0	1	1	115	-146	-31
Average	0	-2	-2	116	7	15	3	141	-190	-49









MBR0065 Page 1 of 1 10/23/2019 1:29:20PM